

Role of Potassium Nutrition in Nitrogen Use Efficiency in Cereals

Brar, M.S.⁽¹⁾, Bijay-Singh⁽¹⁾, S.K. Bansal⁽²⁾, and Ch. Srinivasarao⁽³⁾

Abstract

Consumption of fertilizer nitrogen (N) is increasing quantitatively, but the corresponding yield increase per unit of N (N use efficiency, NUE) is substantially diminishing over the years. Improving NUE is of paramount importance both from an economic as well as an environmental point of view. Among several strategies to improve NUE, balanced nutrition, particularly balancing N and potassium (K) nutrition and tapping into the synergistic effect of N and K, is gaining importance. recently The efficiency of fertilizer N is only 30-40% in rice and 50-60% in other cereals. There are several reports indicating the positive effects of N and K interaction in terms of crop productivity and economics, but the balance of N and K application is not appropriately practiced in many parts of the world. Positive interaction of N and K has been reported in many rainfed cereals like sorghum, pearl millet, finger millet, maize, and minor millets. In a study based on 241 site-years of experiments in China, India, and North America, balanced fertilization with N, phosphorus (P), and K increased first-year recoveries by an average of 54% compared to recoveries of only 21% where N was applied alone. In several sorghum cultivars grown in Savannah regions, improved N content and N use efficiency with K application has been reported. It has also been demonstrated that with the application of PK, the agronomic efficiency of N (AE_N) improved substantially (6.7 kg grain/kg N) in sorghum and (10.3 kg grain/kg N) in

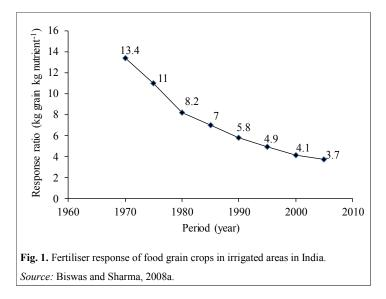
Introduction

Inadequate application of potassium (K) combined with over application of nitrogen (N) is a serious problem in modern intensive agricultural production systems. It leads to large N losses, environmental pollution and low nitrogen use efficiency (NUE). Although fertilizer consumption is increasing quantitatively, the corresponding yield increase per unit of nutrient has diminished over the years (Sharma and Sharma, 2011; Benbi and Brar, 2011). The response ratio (kg grain/ kg nutrient) in food grain crops in irrigated areas in India (Fig. 1) substantially declined between 1960 and 2008 (Biswas and Sharma, 2008a). The need to improve NUE is therefore of paramount importance both for economical as well as environmental reasons.

K application has been neglected in many developing countries, including India, which has resulted in soil K depletion in agricultural ecosystems and a decline in crop yields (Regmi *et al.*, 2002; Panaullah *et al.*, 2006; Ladha *et al.*, 2003; Wang *et al.*, 2007b; Lal *et al.*, 2007). Higher yields and crop quality can be obtained at optimal N:K nutritional ratios. K is an essential macronutrient required for proper development of plants. In addition to activation of numerous enzymes, K plays an important role in the maintenance of electrical potential gradients across cell membranes and the generation of turgor. It is also essential for photosynthesis, protein synthesis, and regulation of stomatal movement, and is the major cation in the maintenance of cation-anion balances (Marschner, 1995).

N is probably the major agronomic stimulant to crop growth within the farmer's armoury. But to exploit its maximum use efficiently for increasing crop production, the crop must have access to, and take up, an adequate amount of K from the plant-available (exchangeable K) pool of K in the soil. This is because there is a strong interaction between these two nutrients in crop growth. Crop response to applied fertilizer N decreases when the exchangeable K content of a soil is below a critical target level. Because of this interaction, there is little point in applying large amounts of N when soil is low in available K, because N is used inefficiently and causes financial losses to the grower. There is also the risk that any excess unused fertilizer N lost from the soil will have adverse effects on the environment.

Among several strategies to improve NUE, balanced nutrition, particularly balancing N and K nutrition and tapping into the synergistic effect between N and K, is important both in irrigated as well as rainfed production systems



⁽¹⁾Punjab Agricultural University, Ludhiana 141 004, Punjab, India.

⁽²⁾Potash Research Institute of India, Gurgaon 122 001, Punjab, India.

⁽³⁾Central Research Institute for Dryland Agriculture, Santoshnagar, Saidabad Post, Hyderabad 500 059, India.

(Ganeshamurthy and Srinivasarao, 2001). NUE depends on several agronomic factors including tillage, time of sowing, appropriate crop variety, proper planting or seeding, sufficient irrigation, weed control, pest/disease management, and balanced and proper nutrient use (Srinivasarao, 2010). These factors largely influence NUE, either individually or collectively. For example, selection of proper planting material, population density, and balanced fertilization could collectively improve NUE by 25 to 50% (Srinivasarao et al., 2006). Multi-site field experiments conducted in North and Northeast China also indicate that the yield responses of maize to medium K supply are greater in high-yield cultivation practices (HP) than in current cultivation practices (CP; Zhang et al., 2011).

Soil degradation is occurring due to inadequate and imbalanced fertilization leading to nutrient mining and development of second generation problems in nutrient management. The estimated supply-demand gap will be about 1.8 million tonnes of N and 1.9 million tonnes of phosphorus (P) by 2011-12. The entire demand for K will continue to be met through imports. It is of concern that the partial factor productivity of fertilizers has been continuously declining. The efficiency of fertilizer N is only 30-40% in rice and 50-60% in other cereals. The efficiency of fertilizer P is 15-20% in most crops and that of K is 60-80%. Low nutrient recovery efficiency not only increases the cost of crop production but also causes environmental pollution.

The positive N-K interaction is also dependent on the form of nitrogen supplied. K depletion of the nutrient solution enhances the absorption of NH_4^+ -N but in contrast suppresses the translocation. absorption. and assimilation of NO₃⁻-N, simultaneously lowering leaf nitrate reductase activity (NR). This behaviour suggests that plants require an adequate supply of K for absorbing NO3-N and maintaining high levels of NRA as compared with the assimilation of NH4⁺-N (Ali et al., 1991). K activates plant enzyme

functioning in ammonium assimilation and transport of amino acids (Hagin et al., 1990). Therefore, an adequate supply of K enhances ammonium utilization and thus improves yield when both N forms are applied together (Hagin et al., 1990). There have been numerous studies on NH_4^+-K interactions in different crops. K⁺ may alleviate NH₄⁺ toxicity by inhibiting NH₄⁺ uptake and/or by stimulating carbon (C) and N assimilation in the roots (Roosta and Schjoerring, 2008). The chemical similarity and identical ionic status of the NH_4^+ and K^+ ions suggest possible substrate competition via a transport system (Jarvis 1987; Guo et al., 2007). Optimal N and K application is essential for best nutrient management in agriculture. A N-K interaction generally exists in agricultural ecosystems (Gething, 1993; Johnston and Milford, 2009). In this paper we have reviewed the N-K interaction and its effect on NUE in cereals.

NUE is an aggregate efficiency index of contributions to crop yield derived from uptake of indigenous soil N, fertilizer N uptake efficiency and the efficiency with which N acquired by plants is converted to grain yield. Cereals use fertilizer N rather inefficiently. On the basis of a large number of experiments conducted on farmer's fields, Cassman et al., 2002 observed that generally more than 50% of the applied N is not assimilated by plants (Table 1). Under favorable weather conditions the maximum recovery efficiency of nitrogen was nearly 50%. The global cereal N use efficiency was about 33%, and an increase in 1% NUE was calculated to be worth US\$234 million (Magen and Nosov, 2008).

Role of K in enhancing NUE

Adequate and balanced application of fertilizer nutrients is one of the most common practices for improving the efficiency of N fertilizer and is equally effective in both developing and developed countries. In a recent review based on 241 site-years of experiments in China, India, and North America, balanced fertilization with N, P, and K increased first-year recoveries with an average of 54% compared to recoveries of only 21% where N was applied alone (Fixen and West, 2002). Much higher nutrient efficiencies could be achieved simply by sacrificing yield, but that would not be economically effective or viable for the farmer, or the (Srinivasarao environment and Subbarao, 1999).

K application and N uptake

Enhancement in uptake of N through K application ultimately helps in increasing the NUE. Yield response to K application depends to a great extent on the level of N nutrition and the normally interaction is positive (Macleod, 1969; Blevins, 1978; Loué, 1978; Guo et al., 2004; Bruns and Ebellhar, 2006; Brennan and Bolland, 2007, 2009). When a moderate N fertilizer level was supplied to wheat (112.5 kg N ha⁻¹), yield increments of wheat after K application were higher than when N or K fertilizer was applied singly. Response to yield and the utilization of nitrogen by maize was

Crop	Region	Number of farms	Average N application	Recovery efficiency of N
			kg ha ⁻¹	%
Rice	Asia - farmers practice	179	117 ± 39	31 ± 18
	Asia - field specific management	179	112 ± 28	40 ± 18
Wheat	India - unfavorable weather	23	145 ± 31	18 ± 11
	India - favorable weather	21	123 ± 20	49 ± 10

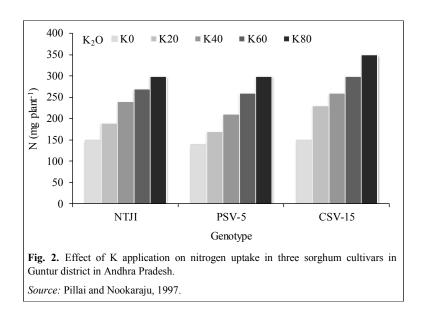
found to be accentuated when K application was supplemented with farmyard manure (Nakashgir, 1992). However, over-application of N and K does not lead to further yield increments.

The impact of K application on N uptake was studied in three sorghum genotypes in K deficient sandy soils of Guntur district in Andhra Pradesh. In all three sorghum genotypes, K application improved the dry matter yields as well as N uptake (Fig. 2) (Pillai and Nookaraju, 1997). Optimum N:K ratios favor healthy plant growth and development whereas imbalance of N and K supply is detrimental to plant growth (Xie, 2000; Wells and Wood, 2007).

K application and protein content in plants

Application of K facilitates the uptake and transport of nitrate towards aerial parts of the plant, which in turn enhances the activities of nitrate assimilating enzymes (Anjana *et al.*, 2009). The parallel increase in activities of nitrogen assimilating enzymes with nitrate concentration indicates that these enzymes act in a coordinated manner in order to assimilate N in plants and thus improve the NUE.

In an experiment in which pearl millet was followed by wheat in rotation, the protein content of pearl millet and wheat grain increased due to K application (Table 2). The pearl millet grain protein content increased from



9.85 to 11.29% at 90 kg N ha⁻¹, and from 10.01 to 11.51% at 120 kg N ha⁻¹ with the increase in K level from 0 to 60 kg K_2O ha⁻¹ (Yadav *et al.*, 2007). Similarly, the wheat grain protein content increased from 10.62 to 11.74% at 120 kg N ha⁻¹, and from 10.86 to 11.87% at 150 kg N ha⁻¹ due to the increase in residual K level from 0 to 60 kg K_2O ha⁻¹. Protein yield of grains was significantly increased as a result of K application regardless of the N level. These results show that K improves NUE by favouring protein formation.

Similarly, application of K in a pearl millet-mustard rotation also increased the grain protein content of pearl millet, which was significantly greater than the control at 40 kg K_2O ha⁻¹ (Fig. 3). Protein yield (grain yield X % protein) was significantly increased due to K application, probably via the effect of K promoting photosynthate mobility to

increase the utilization of N. Protein yield of pearl millet was increased from 252 to 340 kg ha⁻¹.

Application of K favours an increase in grain protein and amino acid contents (Yang et al., 2004; Venkatesan et al., 2004; Zou et al., 2006b), but responses vary among cultivars (Zou et al., 2006b). Compared with Ningmai 9 (a low-protein wheat cultivar), the role of K in improving the protein content of grain was greater in Yangmai 10 (a medium-protein wheat cultivar). Protein content in wheat grain showed a close positive correlation with Ν accumulation and translocation (Zou et al., 2006b).

K application and N recovery efficiency (RE_N)

The large number of multi-location onfarm field experiments conducted in

India shows the importance of balanced fertilization in increasing crop vield and improving NUE (Table 3). AE_N improved from 6 to 20% in predominant rainfed crops. Based on several balanced nutrition experiments, it was reported that AE_N improved with the application of P and K by 6.7 kg grain/kg N in sorghum, 10.3 in pearl millet,

Table. 2. Direct and residual effect of K on protein content in grain of pearl millet and wheat in alluvial soils
of Harvana, India.

Nutrient application		Pearl r	nillet	Wheat		
Pearl millet	Wheat	Protein content Protein yiel		Protein content	Protein yield	
kg ha ⁻¹		%	kg ha ⁻¹	%	kg ha ⁻¹	
$N_{90}P_{60}K_0$	$N_{120}P_{60}K_0$	09.85	211	10.62	426	
N ₉₀ P ₆₀ K ₃₀	$N_{120}P_{60}K_0$	10.75	257	11.13	462	
N ₉₀ P ₆₀ K ₆₀	$N_{120}P_{60}K_0$	11.29	282	11.74	506	
$N_{120}P_{60}K_0$	N150P60K0	10.01	244	10.86	451	
N ₁₂₀ P ₆₀ K ₃₀	$N_{150}P_{60}K_0$	10.93	297	11.45	452	
N ₁₂₀ P ₆₀ K ₆₀	N150P60K0	11.51	329	11.87	528	
CD	(5%)	0.79		0.81		

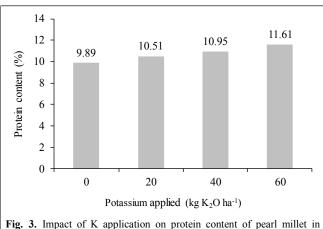


Fig. 5. Impact of K application on protein content of pearl millet in Alluvial soils of Haryana, India. (N and P_2O_5 applied were 120 and 60 kg ha⁻¹, respectively.) Source: Yadav et al., 2007.

Table. 3. Effect of balance fertilization on yield and AE_N. Crop Yield Agronomic efficiency (AE_N) Control +PK +PK N alone Ν Increase -mt ha⁻¹----------kg grain kg N⁻¹------Pearl millet 1.05 1.24 1.65 4.7 15.0 10.3 Maize 1.67 2.45 3.24 19.5 39.0 19.5 Sorghum 1 27 1.48 1.75 5.3 12.0 6.7

Source: Prasad, 2009.

T ((* -	RE _K (%	ó)**	NUE increa	se (%)***
Treatment* -	Range	Mean	Range	Mean
N_1K_0	-	-	-	-
N_1K_1	26.7-39.5	33.8	9.4-22.3	14.8
N_1K_2	38.3-42.7	40.5	20.7-25.1	22.2
N_1K_3	39.2-43.6	38.3	20.7-36.7	29.7
N_2K_0	-	-	-	-
N_2K_3	29.0~38.2	29.3	12.2~25.1	18.3

Source: Xie et al., unpublished data; In: Zhang et al., 2011.

* These experiments were conducted in Suiping and Xiping County, Henan Province, and Feidong County, Anhui province. The N1 and N2 rates were 195-240 and 255-312 kg N ha⁻¹. The K1, K2 and K3 rates were 105,150 and 195 kg K₂O ha⁻¹.

** Recovery efficiency of K (%) = Plant K uptake [(K fertilized – K unfertilized)/amount of K fertilizer] $\times 100$.

*** Increase of use efficiency of N (%) = Plant N uptake [(K fertilized – K unfertilized)/ amount of N fertilizer] $\times 100$.

and 19.5 kg grain/kg N in maize (Prasad, 2009).

The highest biological yield of wheat was obtained by foliar application of KCl along with N as urea compared with other treatments, namely, the control (no spray), KNO₃, KCl, and N as urea only (Khan *et al.*, 2006). A positive N-K interaction has been

reported in many long-term experiments (Belay *et al.*, 2002; Cai and Qin, 2006; Wang *et al.*, 2007a). Response to K applications in both rice and wheat increases with N application, indicating that higher K rates are required at higher N rates (Mondal, 1982). The recovery efficiencies of K (RE_K) and N fertilizer in maize increased at 105-150 kg K_2O ha⁻¹ and 195-240 kg N ha⁻¹ (Table 4). Optimal N-K ratios favored crop growth and enhanced K and NUE. N-K interaction is not only positive for yields of rice and groundnut (Table 5) but it also improved the AE_N .

The interactions between N and K on crop growth and final yield seen at the agronomic level can be explained by their effects and interactions on the growth processes within the plant at the tissue and individual cell levels. Knowing how growth is controlled by these interactions within the plant makes it easier to understand why it is important to have sufficient exchangeable K in the soil. K has the property of high phloem mobility and, as a result, a high degree of reutilization by re-translocation via the phloem (Marschner, 1995; Marschner et al., 1997). K cycling and recycling play an important part in NO₃translocation from root to shoot as counter ion and assimilate loading in the phloem (Maathuis, 2007). The partitioning and the amount of phloem re-translocation of K⁺ from the shoot and cycling through the root are quite different depending on plant type and can be changed by stress (Jiang et al., 2001; Lu et al., 2005). Cycling and recycling of K⁺ increased with increasing shoot growth rate, which is in accordance with the suggested role of K^+ for charge balance of NO₃⁻ in the xylem and organic acids in the phloem (Engels and Kirkby, 2001). The changes in K⁺ concentration in the cortex were related to the role of K⁺ in the transport of NO_3^- in the xylem and effects on recycling to the roots in the phloem (Jarvis et al., 1990). The effect of K in increasing agronomic efficiency may vary under different situations. With the application of 50 kg K_2O ha⁻¹ the AE_N was much higher in sorghum fodder (f) as compared to wheat (Table 6).

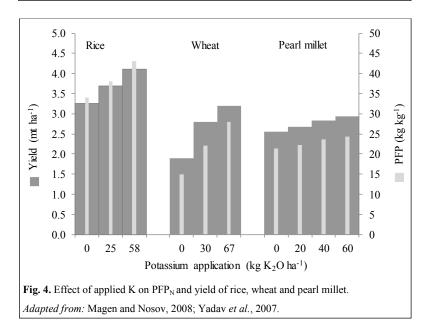
K rates		N rates	(kg ha ⁻¹)			N rates (kg ha ⁻¹)	
	60	80	60	80	60	80	60	80
	Rice	yield	A	E _N	Groundnu	t pod yield	A	E _N
kg ha ⁻¹	mt .	ha ⁻¹	kg	kg ⁻¹	mt .	ha ⁻¹	kg .	kg ⁻¹
0	3.10	3.02			1.68	1.70		
30	3.40	3.30	5.16	3.50	1.84	1.93	2.66	2.87
60	3.64	3.61	9.00	7.37	2.07	2.15	6.50	5.62
90	3.75	3.83	10.83	10.12	2.06	2.23	6.30	6.62
Mean	3.48	3.44			1.91	2.00		
LSD (0.0	5): N=NS,	K=0.10, N×	K=0.12		N=0.05.	K=0.08, N×	K=NS	

K rates	N rates	(kg ha ⁻¹)	AE_N	N rates	(kg ha ⁻¹)	AE_N
-	0	120		0	80	-
	Whea	t yield		Sorghun	n (f) yield	
kg ha ⁻¹	kg	ha ⁻¹	kg kg ⁻¹	kg	ha ⁻¹	kg kg ⁻¹
0	1.42	1.52	0.83	5.27	5.24	-
50	1.89	2.12	1.85	5.48	6.72	15.5
Mean	1.63	1.82		5.37	5.98	
LSD(0.05): N=0.16, I	K=NS, N×K=	=NS	N=0.42, l	K=NS, N×K=	=0.53

Table 7. Effect of K application on PFP_N in pearl millet at two levels of applied N.

K rates (kg K ha ⁻¹)	90 kg	N ha ⁻¹	120 kg N ha ⁻¹		
	PFP _N	Increase	PFP _N	Increase	
	kg kg ⁻¹	%	kg kg ⁻¹	%	
20	23.8	-	20.3	-	
40	26.6	11.7	22.6	11.3	
60	27.8	16.8	23.8	17.3	

Source: Yadav et al., 2007



K application and partial factor productivity of N (PFP_N; kg yield per kg N applied)

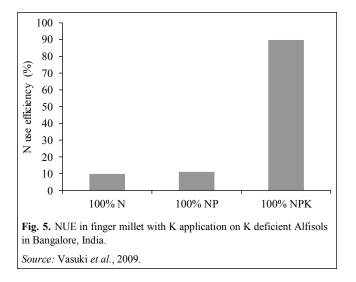
In India, the PFP_N is decreasing over time. An initial decline in PFP_N is an expected consequence of the adoption of N fertilizers by farmers and is not necessarily a problem within the system contexts (Bijay-Singh and Yadvinder-Singh, 2008). However the low PFP_N during the last decade is due to low fertilizer NUE and is of particular concern. The application of K not only improved the yield of rice, wheat and pearl millet but also improved the partial factor productivity of applied N (Fig. 4). The study carried out by Yadav et al. (2007) further revealed that application of K increased the partial factor productivity of N irrespective of the level of applied N (Table 7). The PFP_N in pearl millet was increased at the application of 90 kg as well as 120 kg N ha⁻¹ but the increase at the higher level of N was more the result of the combination with the high level of K.

Application of K greatly influenced PFP_N (kg grain/kg applied N) in maize. At different locations/years and with the application of K the PFP_N varied from 21.1 to 53.3 kg grain/kg applied N (Table 8). Averaged over years and sites the PFP_N was 32.7, 35.3, 38.0, and 39.0 kg grain/kg applied N at 0, 30, 60, and 90 kg of applied K_2O ha⁻¹. The graded levels of applied K increased PFP_N by 7.9, 16.2 and 19.3%, over K_0 application. Nitrogen recovery (kg N uptake/kg applied N) varied from 19 to 50% at different locations/years and on average increased from 32 to 41% in K₀ and K_{90} treated plots, indicating the favorable effect of applied K on N utilization. The practical implication of this will be the improved utilization and a lower loss of applied N under balanced fertilization.

Table 8. Effect	t of K on PFI	P _N (kg grain	kg ⁻¹ N) and a	pparent N re	covery (%)	in maize.	
K level	2003	2004	2005	2006	2007	Average	Increase over K ₀
kg K ₂ O ha ⁻¹			PFP _N (k	g kg N ¹)			%
0	21.1	32.0	26.8	38.2	45.4	32.7	-
30	24.2	37.9	27.3	39.5	47.6	35.3	7.9
60	27.0	41.8	27.4	41.3	53.3	38.0	16.2
90	26.4	40.9	30.9	48.2	48.8	39.0	19.3
			-Apparent N	recovery (%))		
0	19	32	30	41	40	32	-
30	22	39	31	41	44	35	9.3
60	24	44	30	41	42	36	12.5
90	23	46	37	50	47	41	28.1

Crop	Country	N rates	K rates	Yield increase	Increase in NUE
			kg ha ⁻¹		%
Maize	India	125	30-90	200-1300	18 (6-29)
	China	150	75-180	200-1800	18 (5-29)
	Ukraine	30	30	720	15.5
Rice	Bangladesh	100	33-66	690-900	26.3 (23-30)
Wheat	China	90	60-120	230-610	10-23

Source: Magen and Nosov, 2008.



K application and NUE

Fertilizer NUE is controlled by many factors such as crop demand for N, supply of N from the soil, fertilizer and manure application and losses of N from the soil-plant system. Imbalanced and inappropriate use of N and other nutrients such as K in agro-ecosystems can modify NUE. On-farm experiments carried out by IPI in Asia and Europe suggest that besides yield, the NUE, on average, can be increased from 15.5% in the Ukraine for maize to 26.3% for

rice in Bangladesh with the application of appropriate amounts of K (Table 9).

The NUE normally depends on the extent of deficiency of K. On K deficient alfisols in Bangalore, India, there was a spectacular increase in NUE with the application of K. In the absence of applied K the application of both N and P failed to improve the NUE. NUE increased from 10% to 90% with the application of K on red laterite K deficient soils (Vasuki *et al.*, 2009, Srinivasarao 2010) (Fig. 5).

Conclusion

Balancing the fertilizer N application of different crops with fertilizer K is an urgent need to achieve higher NUE.

A gain of 20% in NUE can easily be achieved via balanced fertilization with K. A positive relationship between N and K exists for the uptake and utilization of N by plants to form protein and amino acids which ultimately affect the quality and yield of crops. Balanced use of N and K fertilizers in cereals and other crops will not only prove more profitable for farmers but also lead to reduced environmental degradation and climate change effects caused by dissipation of N originating from agricultural soils.

References

- Ali, A.A., M. Ikeda, and Y. Yamada. 1991. Effects of the Supply of K, Ca, and Mg on The Absorption and Assimilation of Ammonium-Nitrogen and Nitrate-Nitrogen in Tomato Plants. Soil Sci. Plant Nutr. 37(2):283-289.
- Anjana, S. Umar, and M. Iqbal. 2009. Effect of Applied Potassium in Increasing the Potential for N Assimilation in Spinach (*Spinacea* oleracea L). e-ifc No. 20, June 2009.
- Benbi, D.K., and M.S. Brar. 2011.
 Evaluation of Soil Fertility and Nutrient Balances under Intensive Agriculture. *In*: M.S. Brar, and S.S. Mukhopadhyaya (ed.) Potassium Role and Benefits in Improving Nutrient Management for Food Production, Quality and Reduced Environmental Damages. Volume-I, p. 499-518.
- Bijay-Singh, and Yadvinder-Sing. 2008. Reactive Nitrogen in Indian Agriculture: Inputs, Use Efficiency and Leakages. Current Sci. 94:1382-1393.
- Biswas, P.P., and P.D. Sharma. 2008a. A new Approach for Estimating Fertilizer Response Ratio: The Indian Scenario, Indian J. Fert. 4(7):59-62.

- Blevins, D.G., N.M. Bamett, and W.B. Frost. 1978. Role of Potassium and Malate in Nitrate Uptake and Translocation by Wheat Seedlings. Plant Physiol. 62:784-788.
- Brennan, R.F., and M.D.A. Bolland. 2007. Influence of Potassium and Nitrogen Fertiliser on Yield, Oil and Protein Concentration of Canola (*Brassica napus* L.) Grain Harvested in South-Western Australia. Aust. J. Exp. Agr. 47(8):976-983.
- Brennan, R.F., and M.D.A. Bolland. 2009. Comparing the Nitrogen and Potassium Requirements of Canola and Wheat for Yield and Grain Quality. J. Plant Nutr. 32(12):2008-2026.
- Bruns, H.A., and M.W. Ebellhar. 2006. Nutrient Uptake of Maize Affected by Nitrogen and Potassium Fertility in a Humid Subtropical Environment. Commun. Soil. Sci. Plant Anal. 37:275-293.
- Cassman, K.G., A. Dobermann, and D. Walters. 2002. Agroecosystems, Nitrogen-Use Efficiency and Nitrogen Management. Ambio 31:132-140.
- Engels, C., and E.A. Kirkby. 2001. Cycling of Nitrogen and Potassium Between Shoot and Roots in Maize as Affected by Shoot and Root Growth. J. Plant Nutr. Soil Sci. 164:183-191.
- Fixen, F.E., and F.B. West. 2002. Nitrogen Fertilizers: Meeting Contemporary Challenges. Ambio 31(2):169-176.
- Ganeshamurthy, A.N., and Ch. Srinivasarao. 2001. Interaction of Potassium with Other Nutrients. Special publication "Potassium in Indian Agriculture". International Symposium on Importance of Potassium in Nutrient Management for Sustainable Crop Production in India. International Potash Institute, Switzerland and Potash Research Institute of India, Gurgaon. India. p. 159-174.
- Gething, P.A. 1993. Improving Returns from Nitrogen Fertilizer - The

Potassium-Nitrogen Partnership. IPI Research Topics No. 13 (2nd revised edition). IPI, Switzerland.

- Golakiya, B.A., J.D. Gundalia, and K.B. Polara. 2001. Potassium Dynamics in the Soils of Saurashtra. Poster at the IPI-PRII International Symposium on the Importance of Potassium in Nutrient Management for Sustainable Crop Production in India, 3-5 December 2001, New Delhi, India.
- Guo, S.W., Q.R. Shen, and H. Brueck.
 2007. Effects of Local Nitrogen
 Supply on Water Uptake of Bean
 Plants in a Split Root System.
 J. Integr. Plant Biol. 49:472-480.
- Guo, X.S., H.B. Zhu, W.J. Wang, S.Y. Ye, J. Wu, and L.S. Wu. 2004. Effect of Different Rates of Nitrogen and Potash on Yield and Quality of Cabbage. Plant Nutri. Fertil. Sci. 10(2):161-166 (in Chinese).
- Hagin, J., S.R. Olsen, and A. Shaviv. 1990. Review of Interaction of Ammonium Nitrate and Potassium Nutrition of Crops. J. Plant. Nutr. 13:1211-1226.
- Jarvis, S.C. 1987. The Effect of Low Regulated Supplies of Nitrate and Ammonium Nitrogen on the Growth and Composition of Perennial Rye Grass. Plant Soil 100:99-112.
- Jarvis, S.C., J.H. Macduff, J. Webb, and A. Mosquera. 1990. Effect of Nitrate Supply and Deprivation and/or Defoliation on Potassium Absorption and Distribution in Rye Grass. J. Exp. Bot. 41:1-10.
- Jiang, F., C.J. Li, W.D. Jeschke, and F.S. Zhang. 2001. Effect of Top Excision and Replacement by 1-Naphthylacetic Acid on Partition and Flow of Potassium in Tobacco Plants. J. Exp. Bot. 52:2143-2150.
- Johnston, A.E., and G.F.J. Milford. 2009. Nitrogen and Potassium Interactions in Crops. The Potash Development Association. PO Box 697, York YO32 5WP, UK.
- Khan, M.Z., S. Muhammad, M.A. Naeem, E. Akhtar, and M. Khalid. 2006. Response of Some

Wheat (*Triticum aestivum* L.) Varieties to Foliar Application of N and K Under Rainfed Conditions. Pak. J. Bot. 38:1027-1034.

- Ladha, J.K., D. Dawe, H. Pathak,
 A.T. Padre, R.L. Yadav, Bijay-Singh, Yadvinder-Singh, Y. Singh,
 P. Singh, A.L. Kundu, R. Sakal,
 N. Ram, A.P. Regmi, S.K. Gami,
 A.L. Bhandari, R. Amin,
 C.R. Yadav, S. Bhattarai, S. Das,
 H.P. Aggarwal, R.K. Gupta, and
 P.R. Hobbs. 2003. How Extensive
 are Yield Declines in Long-Term
 Rice-Wheat Experiments in Asia?
 Field Crop Res. 81:159-181.
- Lal, K., A. Swarup, and K.N. Singh. Potassium Balance 2007. and Release Kinetics of Non-Exchangeable K in a Typic Natrustalf as Influenced by Long-Term Fertilizer Use in Rice-Wheat Agrochimica Cropping System. 51:95-104.
- Loué, A. 1978. The Interaction of Potassium with other Growth Factors, Particularly with other Nutrients. Proceedings of the 11th Congress of the International Potash Institute. p. 407-433.
- Lu, Y.X., C.J. Li, and F.S. Zhang. 2005. Transpiration, Potassium Uptake and Flow in Tobacco as Affected by Nitrogen Forms and Nutrient Level. Ann. Bot. 95:991-998.
- Magen, H., and V. Nosov. 2008. Putting Potassium in the Picture: Achieving Improved Nitrogen Use Efficiency. *In*: IPI-BFA-BRRI International Workshop on Balanced Fertilization for Increasing and Sustaining Productivity. 30 March - 1 April 2008, Dhaka, Bangladesh.
- Maathuis, F.J.M. 2007. Monovalent Cation Transporters; Establishing a Link Between Bioinformatics and Physiology. Plant Soil 301:1-5.
- Macleod, L.B. 1969. Effects of N, P, and K and their Interactions on the Yield and Kernel Weight of Barley in Hydroponic Culture. Agron. J. 61:26-29.

- Marschner, H. 1995. Mineral Nutrition of Higher Plants. 2nd edn. London: Academic Press.
- Marschner, H., E.A. Kirkby, and C. Engels. 1997. Importance of Cycling and Recycling of Mineral Nutrients within Plants for Growth and Development. Bot. Act. 110:265-273.
- Mitra, G.N., D. Sahoo, and K.K. Rout. 2001. Effect of N-K Interaction on Yield, Nutrient Uptake and Grain Quality of Rice Groundnut Cropping Sequence in the Alluvial Soils of Orissa. J. Potassium Res. 17:71-78.
- Mondal, S.S. 1982. Potassium Nutrition at High Levels of N Fertilization on Rice. Potash Review 3:1-4.
- Nakashgir, G.H. 1992. Influence of Potassium on Nitrogen Utilization by Maize under Dryland Conditions as Affected by Water Storage. Adv. Plant Sci. 5(1):134-142.
- Panaullah, J. Timsina, G.M. M.A. Saleque. M. Ishaque, A.B.M.B.U. Pathan, D.J. Connor, P.K. Saha. M.A. Ouavyum, E. Humphreys, and C.A. Meisner. 2006. Nutrient Uptake and Apparent Balances for Rice-Wheat Sequences. III. Potassium. J. Plant Nutr. 29:173-187.
- Pillai, R.N., and Y. Nookaraju. 1997. Effect of Graded Levels of Applied Potassium on Dry Matter Production and Nutrient Uptake in Sorghum. Potassium Research 13:239-244.
- Prasad, R. 2009. Enhancing Nutrient Use Efficiency: Environmental Benign Strategies. Souvenir 67-74, The Indian Society of Soil Science, New Delhi.
- Regmi, A.P., J.K. Ladha, E. Pasuquin, H. Pathak, P.R. Hobbs,
 L.L. Shrestha, D.B. Gharti, and
 E. Duveiller. 2002. The Role of Potassium in Sustaining Yields in a Long-Term Rice-Wheat Experiment in the Indo-Gangetic Plains of Nepal. Biol. Fert. Soils 36:240-247.
- Roosta, H.R., and J.K. Schjoerring. 2008. Effects of Nitrate and Potassium on Ammonium Toxicity

in Cucumber Plants. J. Plant Nutr. 31:1270-1283.

- Samra, J.S., and P.D. Sharma. 2011. Food Security – Indian Scenario. *In*: Brar, M.S., and S.S. Mukhopadhyaya (ed.) Potassium Role and Benefits in Improving Nutrient Management for Food Production, Quality and Reduced Environmental Damages. Volume I IPI, IPNI. p. 15-43.
- Srinavasarao, Ch., and A. Subba Rao. 1999. Impact of Farmyard Manure and Phosphorus Application on Soil Potassium Status and K Uptake in a Vertisol under Soybean-Wheat System. J. Indian Soc. Soil Sci. 47:176-178.
- Srinivasarao, Ch. 2010. Analysing Nitrogen Use Efficiency in Relation to Potassium in Long-Term Manurial Trials in Dryland Agriculture. IPI-FAI Round Table Discussion on "Analyzing Nutrient Use Efficiency in Relation to Potassium", Fertilizer Association of India, New Delhi 9-6-2010, New Delhi.
- Srinivasarao, Ch., A.N. Ganeshamurthy, M. Ali, and B. Venkateswarlu. 2006. Phosphorus and Micronutrient Nutrition of Chickpea Genotypes in a Multi-Nutrient Deficient Typic Ustochrept. J. Plant Nutr. 29(4):747-763.
- Vasuki, N., S.B. Yogananda, Preethu, K. Sudhr, and D.C. S.M. Jayaprakash. 2009. Impact of Long-Term Fertilizer Application on Soil Quality, Crop Productivity and Sustainability: Two Decades Experience. Department of Soil Science and Agricultural Chemistry, University of Agricultural Sciences, Bangalore, Karnataka. p 22.
- Venkatesan, S., S. Murugesan, M.N.K. Ganapathy, and D.P. Verma. 2004. Long-term Impact of Nitrogen and Potassium Fertilizers on Yield, Soil Nutrients and Biochemical Parameters of Tea. J. Sci. Food Agr. 84:1939-1944.
- Wang, X.B., W.B. Hoogmoed, D.X. Cai, U.D. Perdok, and O. Oenema. 2007b. Crop Residue, Manure and Fertilizer

in Dryland Maize Under Reduced Tillage in Northern China: II Nutrient Balances and Soil Fertility. Nutr. Cycling in Agroecosys. 79:17-34.

- Wells, M.L., and B.W. Wood. 2007. Relationships Between Leaflet Nitrogen: Potassium Ratio and Yield of Pecan. Hort. Technology 17:473-479.
- Xie, J.C., J.M. Zhou, and R. Härdter. 2000. Potassium in Chinese Agriculture. Hohai University Press, Nanjing, China (in Chinese).
- Yadav, S.S., S. Singh, A. Tikoo, and J.S. Yadav. 2007. Studies on Potash Responses to Field Crops in Light Textured Soils of Southern Haryana, India. *e-ifc* No. 13, September 2007. p. 4-7.
- Yang, S.M., F.M. Li, S.S. Malhi, P. Wang, D.R. Suo, and J.G. Wang. 2004. Long-term Fertilization Effects on Crop Yield and Nitrate Nitrogen Accumulation in Soil in Northwestern China. Agron. J. 96:1039-1049.
- Zou, T.X., T.B. Dai, D. Jiang, Q. Jing, and W.X. Cao. 2006b. Potassium Supply Affected Plant Nitrogen Accumulation and Translocation and Grain Protein Formation in Winter Wheat (in Chinese). Scientia Agri Sinica 39(4):686-692. ■

The paper "Role of Potassium Nutrition in Nitrogen Use Efficiency in Cereals" appears also at:

Regional Activities/India and

N-K Interaction Center